

Hangcha Europe GmbH

Mariechen-Graulich-Straße 12a, 65439 Flörsheim am Main, Germany

Administration Tel: 0049-61453769188 E-mail: admin@hangchaeurope.com

Sales Management Thomas Dittrich Mob: 0049-16096548808 E-mail:thomas.dittrich@hangchaeurope.com

Technical Support Thomas Pannke Mob: 0049-01759284213 E-mail: thomas.pannke@hangchaeurope.com

www.hangchaeurope.com



Follow us on

Facebook

IS045001:2018

YouTube

IS014001:2015





Download "Hangcha

Forklift" App

WeChat



IS09001:2015

to the European Safety Requirements





RUGGED ON THE OUTSIDE.

- The X series Hi range electric pallet truck adopts a professional industrial design of exterior and a series family design. The vehicle has a smooth vivid profile and a fully ergonomic design, following the latest exterior design trend.
- Made of high-strength steel plates that are molded by stamping, the vehicle exterior is robust, durable and high-grade, and meets environmental protection requirements.





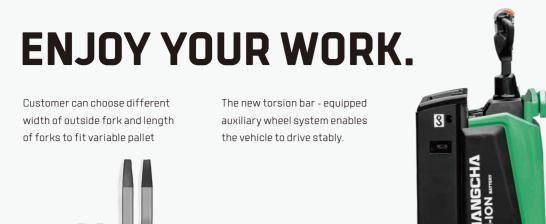
HIGH PERFORMANCE

- With high power drive motor, provides fast travel speed and good gradeability.
- The permanent magnet synchronous drive system has excellent performance and low energy consumption. The 48V power supply system has less heat generated.
- With the VCU control, the vehicle can be controlled accurately, stably and more efficiently.



Charging port





The standing driving pedal with shock-absorbing design significantly improves standing driving comfort and reduces long-time driving fatigue.

With the low center of gravity design and a high-strength steel frame structure, the vehicle frame has a large residual load capacity. The hydraulic power unit applied to provide low noise, low vibration, smooth lifting and landing reliable operation.





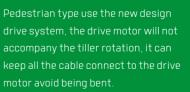
Water-proof plugs and connectors applied to provide a reliable protection to electric system.



The integral metal rear hood can withstand external impact.



The stamped fork with higher strength and impact resistance, and guided fork prongs, further improve operation efficiency.






NEW TILLER

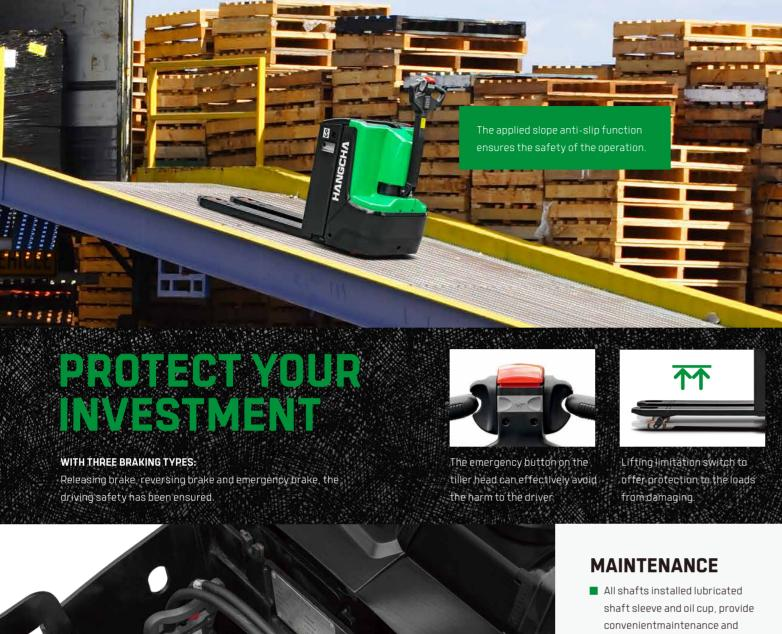
- The novelly developed tiller is compact and stylish.
- Displayed turtle speed function applied to move slowly and helps to stack goods in narrow spaces.



PIN code access







PERMANENT MAGNET YNCHRONOUS DRIVE MOTOR

Maintenance-free permanent magnet synchronous motor.

- long service life.
- Rear cover can be completely open, operator can see all the

checked directly via the interactive instruments instead of the manual.





components, so the maintenance is very convenient.

The fault information can be




Features

Truck	Standard	Options
48V permanent magnet synchronous drive motor	•	
Hydraulic power unit	•	
PU drive wheel	•	
1150mm fork length	•	
540mm outside fork width	•	
48V/80Ah lithium battery(EVE)	•	
Balance wheels	•	
Double load wheels	•	
Different length of forks		0
Different width of outside fork		0
Single load wheel		0
48V/105Ah lithium battery (EVE)		0
48V/125Ah lithium battery (CATL)		0
Controls and instruments		
Multi-function tiller	•	
USB power supply	•	
Key switch		0
Electric steering(stand-on type)	•	
Systech controller	•	
Interactive meter	•	
Electronic lifting limitation	•	
PIN code access	•	
Safety		
Emergency disconnect switch	•	
Turning deceleration(stand-on type)	•	
Horn	•	
Other		
48V30A charger		0
48V50A charger		0



LITHIUM POWERED



LITHIUM BATTERY ADVANTAGES



Long service life

4000 full charging cycles with at least 80% residual capacity.



Return on investment

Add flexibility to your operation, cost-saving in the long term, increased efficiencies.



Maintenance free

No topping up of water or checking acid levels.



The high energy density of the Li-lon battery ensures long



Cold area application

Li-lon batteries maintain high performance at temperatures



High safety and reliability

Intelligent battery management monitoring every important function, no emission of battery gasses.



Opportunity charging

Full performance during several shifts thanks to effective interim charging.

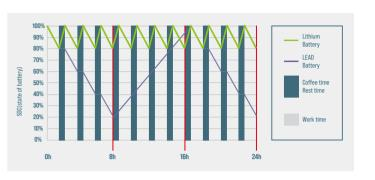


High energy density

working times and increases the high availability.

Efficiency

By quick opportunity charging any downtime, such as a lunch break, can be efficiently used and the battery is recharged in a very short period of time. Interim charging does not affect the battery service life.



Safety

/ Intelligent battery management monitoring every important function.

/ Higher user safety, thanks to acid-free use / User friendly due to avoided battery change.

/ No emission of battery gasses.





O: What are the characteristics of lithium batteries, especially when used in high and low temperature environments?

Charging temperature Discharge temperature: -30°C -65°C Storage environment temperature: -30°C -60°C

After the truck key switch is closed, the instrument battery condition needs to be checked:

- 1. Confirm that there is no battery system alarm message on the instrument panel.
- 2. Please check the remaining power before use. It is recommended to use the SOC between 50% and 100%
- 3. If the SOC is lower than 20%, it is not recommended to continue using it Please charge it as soon as possible



Q: What is the charging time and usage time calculation of forklift lithium battery?

- 1. Available power of lithium battery (kWh) = rated voltage × rated power × 90% (To avoid over-discharge damaging the battery, the forklift is equipped with low power protection (less than 10%))
- 2. Charging time (h) = rated capacity of lithium battery (Ah) × 90% ÷ charger output current (A).
- 3. The power consumed for charging (kWh) = the available power of the lithium battery + 93% (the charging efficiency of the charger is calculated as 93%).
- 4. Usage time (h) = available power of lithium battery + energy consumption data. For specific energy consumption values, please refer to the technical table on the sharing platform



FEATURES & BENEFITS

THE HANGCHA DIFFERENCE

O: How does Hangcha BMS work to ensure the safety of the lithium battery?

HANGCHA BMS (battery management system) can monitors the cells at all time. As a result, hangcha lithium power is the reliable solution.



Battery Safety Management:

Overcharge/over discharge protection Overcurrent/over-temperature/low-temperature protection Multi-level fault diagnosis protection Double fault monitoring



Battery Parameter Detection

Battery voltage detection and analysis Battery current detection and analysis Battery temperature detection and analysis



Equalization based on voltage mode Equalization based on time mode Equalization based on battery cell SOC Active / passive equalization optiona



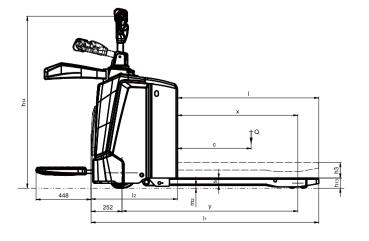
Other Features

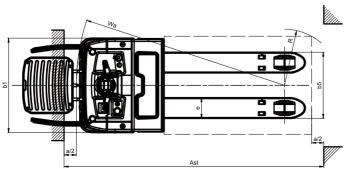
Low cost, low power consumption Historical data record Flexible cascade expansion CRC data validation

Technical data

	1.1	Manufacturer (abbreviation)		HANGCHA GROUP CO.,LTD.		
Distinguishing mark	1.2	Manufacturer's type designition		CBD20-XT1S-SI	CBD30-XT1S-SI	
	1.3	Drive: electric (battery type, mains,), diesel, petrol, fuel gas		Electric	Electric	
	1.4	Operator type: hand, pedestrian, standing, seated, order-picker		Standing	Standing	
	1.5	Rated capacity/rated load	kg	2000	3000	
	1.6	Load centre distance	c (mm)	600	600	
	1.8	Load distance, centre of drive axle to fork	x (mm)	912/980	912/980	
	1.9	Wheelbase	y (mm)	1364/1432	1364/1432	
Weight	2.1	Service weight	kg	610	610	
	2.2	Axle loading, laden front/rear	kg	950/1660	1310/2300	
	2.3	Axle loading, unladen front/rear	kg	500/110	500/110	
Tyres, chassis	3.1	Tyres: solid rubber, superelastic, pneumatic, polyurethane		PU	PU	
	3.2	Tyre size, front		Ø250×80	Ø250×80	
	3.3	Tyre size, rear		Ø83×80	Ø83×80	
	3.4	Additional wheels (dimensions)		Ø125 _* 50	Ø125×50	
	3.5	Wheels, number front/rear (x = driven wheels)		1x +2/4	1x +2/4	
	3.6	Tread, front	b10 (mm)	505	505	
	3.7	Tread, rear	b11 (mm)	370	370	
Dimensions	4.4	Lift	h3 (mm)	125	125	
	4.9	Height drawbar in driving position min./max.	h14 (mm)	1170/1400	1170/1400	
	4.15	Height, lowered	h13 (mm)	85	85	
	4.19	Overall length	I1 (mm)	1854	1854	
	4.20	Length to face of forks	12 (mm)	704	704	
	4.21	Overall width	b1/b2 (mm)	770	770	
	4.22	Fork dimensions DIN ISO 2331	s/e/I(mm)	60/170/1150	60/170/1150	
	4.25	Fork spread	b5 (mm)	540	540	
	4.32	Ground clearance, centre of wheelbase	m2 (mm)	23	23	
	4.34.1	Aisle width for pallets 1000 x 1200 crossways	Ast (mm)	2064(2502)1	2064(2502)1)	
	4.34.2	Aisle width for pallets 800 • 1200 lengthways	Ast (mm)	2114(2552)2	2114(2552) ²⁾	
	4.35	Turning radius	Wa (mm)	1627(2065) ³⁾	1627(2065) ³⁾	
Performance data	5.1	Travel speed, laden/unladen	km/h	9.5/12.5	7.5/12.5	
	5.2	Lift speed, laden/unladen	m/s	0.05/0.07	0.04/0.07	
	5.3	Lowering speed, lade/unladen	m/s	0.06/0.06	0.05/0.04	
	5.8	Max. gradeability, laden/unladen	%	10/16	6/16	
	5.10	Service brake		Regenerative	Regenerative	
Electric- engine	6.1	Drive motor rating S2 60 min	kW	2.2	2.2	
	6.2	Lift motor rating at S3 15 %	kW	2.2	2.2	
	6.4	Battery voltage/nominal capacity	V/Ah	48/80	48/80	
	6.5	Battery weight	kg	60	60	

Note: 1) According to VDI2198 standard+430mm. 2) According to VDI2198 standard+236mm. 3) Fork lower +68mm





Technical data

Distinguishing mark	1.2 1.3 1.4	Manufacturer (abbreviation) Manufacturer's type designition		HANGCHA GR CBD20-XT1-SI	
guishing nark			'	PDD50-V1T-91	CBD30-XT1-SI
guishin nark	1.4	Drive: electric (battery type, mains,), diesel, petrol, fuel gas		Electric	Electric
<u> </u>		Operator type: hand, pedestrian, standing, seated, order-picker		pedestrian	pedestrian
<u> </u>	1.5	Rated capacity/rated load	kg	2000	3000
Disti	1.6	Load centre distance	c (mm)	600	600
	1.8	Load distance, centre of drive axle to fork	x (mm)	912/980	912/980
	1.9	Wheelbase	y (mm)	1340/1406	1340/1406
	2.1	Service weight	kg	450	450
Weight	2.2	Axle loading, laden front/rear	kg	840/1610	1110/2340
\$	2.3	Axle loading, unladen front/rear	kg	350/100	350/100
	3.1	Tyres: solid rubber, superelastic, pneumatic, polyurethane		PU	PU
	3.2	Tyre size, front		Ø250×80	Ø250×80
	3.3	Tyre size, rear		Ø83×80	Ø83×80
cha.	3.4	Additional wheels (dimensions)		Ø125×50	Ø125 _* 50
Tyres, chassis	3.5	Wheels, number front/rear (* = driven wheels)		1x +2/4	1x+2/4
	3.6	Tread, front	b10 (mm)	475	475
	3.7	Tread, rear	b11 (mm)	370	370
	4.4	Lift	hз (mm)	125	125
	4.9	Height drawbar in driving position min./max.	h14 (mm)	790/1205	790/1205
	4.15	Height, lowered	h13 (mm)	85	85
	4.19	Overall length	I1 (mm)	1745	1745
ဟ	4.20	Length to face of forks	12 (mm)	595	595
Dimensions	4.21	Overall width	b1/b2 (mm)	735	735
in en	4.22	Fork dimensions DIN ISO 2331	s/e/I(mm)	60/170/1150	60/170/1150
	4.25	Fork spread	b5 (mm)	540	540
	4.32	Ground clearance, centre of wheelbase	m2 (mm)	23	23
	4.34.1	Aisle width for pallets 1000 x 1200 crossways	Ast (mm)	1986 ¹⁾	19861
	4.34.2	Aisle width for pallets 800 × 1200 lengthways	Ast (mm)	2036 ²⁾	20362
	4.35	Turning radius	Wa (mm)	1548 ³⁾	1548 ³
	5.1	Travel speed, laden/unladen	km/h	6/6	6/6
ance	5.2	Lift speed, laden/unladen	m/s	0.05/0.07	0.04/0.07
Performance data	5.3	Lowering speed, lade/unladen	m/s	0.06/0.06	0.05/0.04
Peri	5.8	Max. gradeability, laden/unladen	%	10/20	6/20
	5.10	Service brake		Regenerative	Regenerative
	6.1	Drive motor rating S2 60 min	kW	2.2	2.2
Electric- engine	6.2	Lift motor rating at S3 15 %	kW	2.2	2.2
Elec	6.4	Battery voltage/nominal capacity	V/Ah	48/80	48/80
	6.5	Battery weight	kg	60	60

Note: 1] According to VDI2198 standard+430mm. 2)According to VDI2198 standard+236mm. 3)Fork lower +68mm

